



GRADE 316 STAINLESS LASHING RING SERIES

Industrial Strength Lashing Rings Designed for Safe Transport of Cargo, Suitable for One-Handed Attachment

RING **TYPES**

Choose from 2 ring types; Standard D-Ring Shape or Bent D-Ring Shape.

MOUNTING OPTIONS

Choose from 2 mounting options; Bolt-On Mounting Base or Weld-On Mounting Base.

FORGED 316 STAINLESS

Rings are forged for strength and components are made from 316 stainless steel for added durability in harsh environments.

Bent Lashing Ring "Weld On" S3722-BN20

Application image showing the Bent Lashing Ring "Weld On" in use on flatbed trailer.

MARKINGS

Lashing Ring Bodies are permanently marked with size range 1/2" - 1".



VERSATILITY

Variety of ring sizes, types, mounting options, and working load limits to meet the requirements of many applications.

Suncor Stainless® Lashing Ring Series

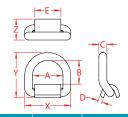
- New Bent D-Rings are angled and extend beyond the surface. They are designed to enable the user to attach lashing fittings to the ring without having to lift the ring first, which allows one-handed attachment.
- Bent D-Rings are an expansion of Suncor's standard D-Ring Shape product line series.
- Made from marine grade 316 stainless steel which wears extremely well, is tarnish-resistant, features low oxidation rates, and is resistant to corrosion when exposed to harsh environments.
- They are suitable for demanding tie-down applications as long as the specified working load limits (WLLs) are strictly adhered to. The WLLs for the series range from 3,000 lbs. to 8,500 lbs. (1,361 kg - 3,856 kg).
- Ideal for cargo applications such as overseas container shipments or long-haul trailering equipment cross country.



LASHING RING, BENT - "WELD-ON"

316 STAINLESS STEEL





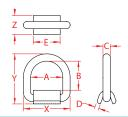
NEW PRODUCT

ITEM	SIZE	Α	В	С	D	Е	X (height)	Y (length)	Z (width)	WLL (lb)	WT (lb)
S3722-BN13	1/2"	2.34"	1.95"	0.52"	0.30"	1.96"	3.38"	3.47"	1.38"	*3,000	1.00
S3722-BN16	5/8"	2.94"	2.35"	0.70"	0.38"	2.56"	4.34"	4.28"	1.75"	*4,500	2.20
S3722-BN20	3/4"	2.98"	2.35"	0.76"	0.38"	2.56"	4.51"	4.41"	1.89"	*6,500	2.56
S3722-BN25	1"	3.00"	2.25"	1.02"	0.52"	2.56"	5.03"	4.85"	2.14"	*8,500	4.59

^{*}WORKING LOAD LIMIT DEPENDS ON THE QUALITY OF THE WELD ATTACHING THE BASE.

LASHING RING - "WELD-ON" 316 STAINLESS STEEL





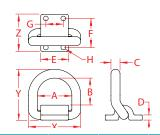
ITEM	А	В	C (size)	D	E	X (height)	Y (length)	Z (width)	WLL (lb)	WT (lb)
S3722-0013	2.35"	2.05"	1/2"	0.30"	1.96"	3.43"	3.65"	1.38"	* 3,000	1.00
S3722-0016	2.94"	2.55"	5/8"	0.38"	2.56"	4.30"	4.48"	1.75"	* 4,500	2.18
S3722-0020	2.98"	2.58"	3/4"	0.38"	2.56"	4.47"	4.63"	1.89"	*6,500	2.53
\$3722-0025	3.00"	2.52"	1"	0.52"	2.56"	5.00"	5.14"	2.14"	*8,500	4.47

^{*}WORKING LOAD LIMIT DEPENDS ON THE QUALITY OF THE WELD ATTACHING THE BASE.

LASHING RING, BENT - "BOLT-ON"

316 STAINLESS STEEL



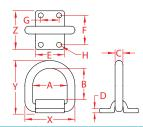


_	E VA/	-	O D	HOT
1,7	100			

ITEM	SIZE	Α	В	С	D	E	F	G	н	X (height)	Y (length)	Z (width)	WLL (lb)	WT (lb)
S3723-BN13	1/2"	2.34"	1.97"	0.52"	0.28"	1.95"	2.00"	1.25"	0.34"	3.38"	3.38"	2.63"	3,000	1.16
S3723-BN16	5/8"	2.94"	2.41"	0.70"	0.33"	2.38"	2.10"	1.50"	0.41"	4.34"	4.21"	2.75"	4,500	2.25
S3723-BN20	3/4"	2.98"	2.33"	0.76"	0.45"	2.38"	2.53"	1.50"	0.41"	4.51"	4.38"	3.19"	6,500	3.00
S3723-BN25	1"	3.00"	2.28"	1.02"	0.50"	2.50"	3.25"	1.50"	0.53"	5.03"	4.92"	4.25"	8,500	5.27

LASHING RING - "BOLT-ON" 316 STAINLESS STEEL





ITEM	A	В	C (size)	D	E	F	G	н	X (height)	Y (length)	Z (width)	WLL (lb)	WT (lb)
S3723-0013	2.35"	2.14"	1/2"	0.28"	1.95"	2.00"	1.25"	0.34"	3.45"	3.56"	2.53"	3,000	1.18
S3723-0016	2.94"	2.61"	5/8"	0.33"	2.38"	2.12"	1.50"	0.41"	4.31"	4.42"	2.75"	4,500	2.25
S3723-0020	2.98"	2.58"	3/4"	0.45"	2.38"	2.50"	1.50"	0.41"	4.48"	4.56"	3.19"	6,500	3.00
S3723-0025	3.00"	2.52"	1"	0.50"	2.50"	3.25"	1.50"	0.53"	5.03"	5.17"	4.25"	8,500	5.18

NOTE: ALL DIMENSIONS ARE NOMINAL (+/- 3%) AND ARE SUBJECT TO CHANGE WITHOUT NOTICE.



